COMPACT CRAWLER BOOM LIFTS

ALG LIFT

TTON



2

JG

1

4

1

COMPACT CRAWLER BOOMS

Now you can go more places around the job site thanks to the low weight and non-marking tracks on the Compact Crawler boom. Available in four models with working heights ranging from 17.06 m to 25.6 m (56 ft to 84 ft), JLG[®] Compact Crawler boom lifts feature a tracked wheel carriage that climbs steps and a narrow chassis for access through doorways, gates and yards.


"Jobs that used to require tricky positioning are much easier to access now."



The X500AJ and X600AJ fit through single doors.



The X770AJ can go through double doors.



X500AJ

Platform Height: 49' (14.95 m) Working Height: 56' (17.06 m) Horizontal Outreach: 23' (7.00 m) Platform Capacity: 500 lb (227 kg)





X600AJ

Platform Height: 18.05 m (59' 3") Working Height: 20.11 m (66') Horizontal Outreach: 9.20 m (30' 2") Platform Capacity: 227 kg (500 lb)

X770AJ

Platform Height: 23.60 m (77' 5") Working Height: 25.60 m (84') Horizontal Outreach: 13.1 m (43') Platform Capacity: 227 kg (500 lb)

Compact Crawler Booms BOOM LIFTS



ALL OF YOUR OVERHEAD TASKS WITHIN REACH

Whether you're working indoors or outside, the Compact Crawler boom has your job covered. With enhanced maneuverability and better access, you've got the ability to go more places thanks to its low profile, non-marking tracks and compact dimensions. The compact crawler is easy to operate with one-touch outrigger leveling, an interactive display in the platform and controls. And because the compact crawler is so lightweight, it can be set up on sensitive flooring and landscaping.

Additionally, these machines are environmentally friendly with an optional market-leading Lithium-ion battery power system for cleaner, greener operation. Other features include an articulating jib for greater reach, rotation of platform and zero-turn radius with counter rotation.

"While indoors, I can quietly operate at full speed thanks to the Lithium-ion battery. Plus, I can easily fit through narrow doorways." FORK POCKETS AND LIFT HOOKS Are available on new X500AJ, X600AJ and X770AJ models.





Optional Quick-Start Lithium-Ion Battery

Produces zero emissions and quiet operation.



Ease of Transport Fits on a trailer or tilt-back

truck (low weight, good gradeability, compact).

Compact Crawler Booms BOOM LIFTS



1i

Dist Di

SkyGuard™

SkyGuard[™] enhanced operator protection is an available option. JLG 📫



Platform Caster Wheels

Push around detached platform with ease thanks to caster wheels (only available on X770AJ).

131



PUTTING YOUR WORK ABOVE EVERYTHING

When it comes to JLG^{*}, it's all about you. Your productivity. Your profitability. Your uptime. From the purchase of your first piece of equipment straight through to the training, parts and maintenance that follows.

Customer Service Call Center

You can be assured we'll be giving an all-out effort to support you. Just think of us as your personal on-call, full-service support team. We make it happen. Period.

Financial Solutions

Maximizing your profits. Preserving your cash flow. Let our financing specialists help choose the program designed specifically for your needs.

Aftermarket Parts

Keep your equipment running at peak performance with genuine replacement parts, accessories, attachments and competitive parts all from one source — JLG.

Training

Knowing your equipment inside and out results in higher productivity on the job. Our instructor-led courses give you the hands-on time you need to successfully operate equipment.

Service Centers

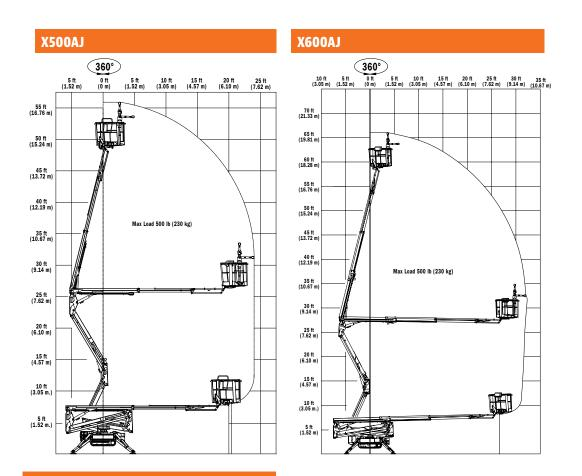
Your needs. Your uptime. JLG is on the job to fulfill your every need, from repair, reconditioning, parts and much more. We're here to support you.

Compact Crawler Booms SPECIFICATIONS

	X500AJ	X600AJ	X770AJ
Platform Height	14.95 m (49')	18.05 m (59' 3")	23.60 m (77' 5")
Working Height	17.06 m (56')	20.11 m (66')	25.60 m (84')
Iorizontal Outreach	7.00 m (23')	9.20 m (30' 2")	13.1 m (43')
wing	360° Non-continuous	360° Non-continuous	360° Non-continuous
Platform Capacity Restricted	227 kg (500 lb)	227 kg (500 lb)	227 kg (500 lb)
latform Capacity Unrestricted	227 kg (500 lb)	227 kg (500 lb)	227 kg (500 lb)
latform Rotation	124° (+/- 62°)	124° (+/- 62°)	124° (+/- 62°)
ib (Range of Articulation)	89° (0/-89)	89° (0/-89)	89° (+0° / -89°)
Platform Size Standard Two person Optional Single person	1.47 x 0.76 m (58" x 30") 0.78 x 0.61 m (31" x 24")	1.47 x 0.76 m (58" x 30") 0.78 x 0.61 m (31" x 24")	1.47 x 0.76 m (58" x 30") 0.78 x 0.61 m (31" x 24")
Overall Width	0.78 m (31")	0.78 m (31")	0.99 m (39")
itowed Height With Pads Pads Detached	2.00 m (6' 6.5") 2.00 m (6' 6.5")	2.00 m (6' 6.5") 2.00 m (6' 6.5")	2.00 m (6' 6.5") 2.00 m (6' 6.5")
Dutrigger Footprint Narrow	3.17 x 3.17 m (10'5" x 10' 5") N/A	3.2 x 3.2 m (10' 7" x 10' 7") N/A	4.31 x 4.41 m (14' 3" x 14' 6") 2.81 x 5.84 m (9' 3" x 19' 2")
itowed Length Without Basket	4.53 m (14' 10") 4.16 m (13' 8")	5.01 m (16' 5") 4.65 m (15' 3")	6.34 m (20' 9") 5.98 m (19' 7")
rack Length	1.24 m (4' 1")	1.47 m (4' 10")	2.10 m (6' 10")
Veight* (Lithium Ion)	2,300 kg (5,071 lb)	2,980 kg (6,571 lb)	4,384 kg (9,665 lb)
Ground Bearing Pressure Outriggers Tracks	2.49 kg/cm² (35.53 psi) 0.68 kg/cm² (9.72 psi)	3.09 kg/cm² (44.09 psi) 0.65 kg/cm² (9.28 psi)	4.50 kg/cm² (65.3 psi) 0.54 kg/cm² (7.8 psi)
Drive Speed (Lithium Ion)	1.3 km/h (0.8 mph)	1.3 km/h (0.8 mph)	1.2 km/h (0.7 mph)
iradeability	36%	36%	40%
lope Tolerance	12°	15°	15°
asoline Engine	Honda iGX440 11.1 kW (15 hp)	Honda iGX440 111.1 kW (15 hp)	_
)iesel Engine	_	_	Diesel Kubota D902 16.1 kW (21.6 hp)
lectric Engine	100Ah 48V Lithium-Ion	100Ah 72V Lithium-Ion	100Ah 83V Lithium-Ion
uel Tank Capacity (Gasoline)	5.9 L (1.5 gal.)	5.9 L (1.5 gal.)	25 L (6.6 gal.)
C Motor**	1.2 kW (120V 60 Hz)	1.2 kW (120V 60 Hz)	1.2 kW (120V 60 Hz)

*Certain options or country standards increase weight.

**Country specific options available.



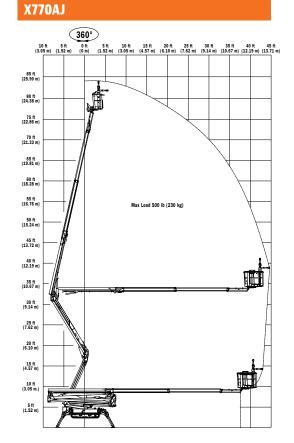


Main Features

- · Optional Lithium-ion power available.
- \cdot One-touch outrigger leveling.
- 110V-AC receptacle in platform.
- · Standard air/water line.
- \cdot Patented quick connect platform.
- · Large Teflon outrigger pads.
- · LCD panel provides onboard diagnostics.
- SkyGuard[™] optional on the X770AJ.

JLG Industries, Inc.

1 JLG Drive McConnellsburg, PA 17233-9533 Telephone 717-485-5161 Toll-free in US 877-JLG-LIFT Fax 717-485-6417 www.jlg.com An Oshkosh Corporation Company





Part No.: 5151015 R101603 Printed in USA