# 460SJC SCOPIC CRAWLER BOOM LIFT





# **KEY SPECS**

**Platform Height** 45.54-ft / 13.88-m

**Drive Speed** 

1.8 mph / 2.9 km/h

**Horizontal Outreach** 39-ft / 12-m

**Platform Capacity** 

600-lb / 272-kg

# **KEY FEATURES**

- Features a 6-ft articulating jib that lets operators reach more and reposition less while avoiding obstacles.
- Utilizes variable-speed engine controls to reduce operating costs and engine wear and tear.
- Delivers 600-lb unrestricted capacity allowing operators to carry more
- Complies with A92.20 ANSI regulations, achieving the highest standards.

# ACCESSORIES & OPTIONS

- 1/2-in Airline to Platform
- AC Generator, 2500W or 4000W
- Accessory Packages:
  - SkyGlazier® Package
  - SkyPower® Package
  - SkyWelder® Package
- Arctic Package<sup>1</sup>
- Bolt-on Fall Arrest System
- Cold Weather Start Package<sup>2</sup>
- Light Package

- Platform Mesh to Mid or Top Rail, Plastic
- Platforms
  - Drop Bar, 30 x 36-in, 30 x 60-in, 36 x 72-in, 36 x 96-in
- Fall Arrest, Rear Entry, 36 x 72-in, 36 x 96-in
- Inward Self-Closing Swing Gate, 30 x 60-in, 36 x 72-in, 36 x 96-in
- Tri-Entry, Drop Bar or Swing Gate, 36 x 72-in, 36 x 96-in
- SkySense® Enhanced **Detection System**
- Soft Touch
- Storage Tray Center or Corner

# STANDARD SPECIFICATIONS

#### Performance

Platform Height 45 54-ft / 13 88-m Horizontal Outreach 39-ft / 12-m

360 Degrees Continuous

Platform Capacity (Unrestricted) 600-lb / 272-kg Platform Rotator 180 Degrees Hydraulic

6-ft / 1.83-m

Range of Articulation 130 Degrees (+70, -60) Weight\* 17,998-lb / 8,164-kg Max. Ground Bearing Pressure 8.35 psi / .587 kg/cm<sup>2</sup>

Drive Speed 1.8 mph / 2.9 km/h Gradeability 51%

Tilt Cut Out 5 Degrees Type of Tracks Rubber Track Width 15.7-ft / .4-m

#### Engine

Jib

Diesel Fuel - Deutz D2.9L4 Tier 4 Final 49 hp / 36.4 kW **Fuel Tank Capacity** 31 gal / 117 L

#### **Tracks**

Standard **Rubber Tracks** 

Steel Tracks with Rubber Pads Optional Non-Marking Rubber Tracks

#### Hydraulic System

Hydraulic Reservoir 36 gal / 136.27 L **Auxiliary Power** 12V DC

### STANDARD FEATURES

- 5 Degree Tilt Alarm/ Indicator Light
- 12V-DC Auxiliary Power
- 110V-AC Receptacle in the Platform
- All Motion Alarm
- Articulating Jib
- ClearSky Smart Fleet™ Hardware (CS550)\*\*
- Control ADE® System
- **Engine Distress Shutdown** Selectable via Analyzer
- Engine Distress Warning
- Gull-Wing Hoods
- Hourmeter
- Hvdrostatic Drive
- LED Motion/Amber Beacon
   Swing-Out Engine Tray (CS550)\*\*
- Lifting/Tie Down Lugs
- Load Sensing System

- Oscillating Axle
- Platform Console Machine Proportional Controls
- SkyGuard SkyLine™
- Platform Console Machine Status Light Panel\*\*\*

\*Certain Options or Country Standards Increase Weight.

1. Includes arctic hydraulic hoses (drive and steer only) and main boom cable, arctic hydraulic oil, extreme cold engine oil, fuel conditioner, engine block heater, battery blanket, glow plugs, hydraulic tank heater, and oversized footswitch.

2. Includes battery blanket, hydraulic tank heater, block heater.

Note: Some options may increase lead time, and some option combinations may not be available. Additional accessories and options available via JLG Aftermarket.

<sup>\*\*</sup>Standard Beacon and ClearSky Smart Fleet Hardware Availability Varies by Model Throughout 2023.
\*\*\*Provides Indicator Lights at Platform Control Console for System Distress, Low Fuel, Degree Tilt Light and Foot Switch Status.

# 460SJC TELESCOPIC CRAWLER BOOM LIFT

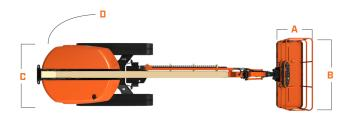
BOOM LIF

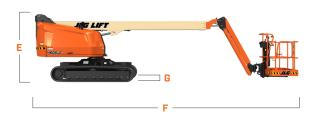


## DIMENSIONS

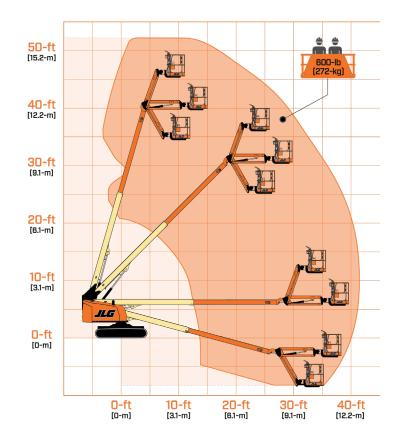
# **REACH DIAGRAM**

All dimensions are approximate





A. Platform Width 36-in / 91-cm Platform Length B. 96-in / 2.44-m C. Machine Width 7-ft 4-in / 2.23-m D. Tailswing 3-ft 2-in / 96-cm E. Machine Height 7-ft 7.2-in / 2.32-m Machine Length 29-ft 3-in / 8.9-m F. G. **Ground Clearance** 16-in / 41-cm





We provide coverage for one (1) full year, and cover all specified major structural components for five (5) years. Due to continuous product improvements, we reserve the right to make specification and/or equipment changes without prior notification. This machine meets or exceeds applicable ANSI and CSA requirements based on machine configuration as originally manufactured for intended applications. Please reference the serial number plate on the machine for additional information.



JLG INDUSTRIES, INC.
Toll-free US 877-JLG-LIFT
JLG.com

An Oshkosh Corporation Company