400 SERIES

TELESCOPIC BOOM LIFTS



Performance

Platform Height		
400S	40 ft	12.19 m
460SJ	46 ft	14.05 m
Horizontal Outreach		
400S	33 ft 6 in.	10.23 m
460SJ	39 ft	12 m
Swing	360 Degrees Continuous	
Platform Capacity		
Restricted (400S)	1,000 lb	454 kg
Unrestricted	600 lb	272 kg
460SJ	600 lb	272 kg
Platform Rotator	180 Degrees Hydraulic	
Jib (460SJ only)		
Range of Articulation	6 ft	1.83 m
	130 Degrees (+70, -60)	
Weight*		
400S	14,520 lb	6,586 kg
460SJ	16,600 lb	7,530kg
Max. Ground Bearing Pressure		
400S	60 psi	4.19 kg/cm ²
460SJ	69 psi	4.76 kg/cm ²
Drive Speed	4.25 mph	6.8 km/h
Gradeability	45%	
Tilt Cut Out	5 Degrees	
Turning Radius		
400S - Outside	15 ft 8 in.	4.8 m
400S - Inside	6 ft 5 in.	2.0 m
460SJ - Outside	15 ft 10.5 in.	4.8 m
460SJ - Inside	6 ft 6.9 in.	2.0 m

Standard Specifications

Power Source

Dual Fuel Engine GM Vortec 3000 MPFI	82 hp	61 kW		
Diesel Engine				
Deutz D2011L03	48.8 hp	36.4 kW		
Fuel Tank Capacity	22 gal.	83.3 L		

Hydraulic Reservoir

•	Hydraulic Reservoir	36 gal	136.27 L
•	Auxiliary Power	12V-DC	

Tires

 Standard 	12 x 16.5 Foam Filled Lug Tread Tires
 Optional 	14 x 17.5 Foam-Filled Tires



Standard Features

- 180 Degree Hydraulic Platform Rotator
- Platform Console Machine Status Light Panel*
- 110V-AC Receptacle in the Platform
- 5 Degree Tilt Alarm/Indicator Light
- Swing Out Engine Tray
- 12V-DC Auxiliary Power
- Hourmeter
- Improved Multi-Function Controls
- · Proportional Controls

- Interactive Display at Ground Controls
- Control ADE® System
- Lifting/Tie Down Lugs
- Horn
- Four-Wheel Hydrostatic Drive
- · Oscillating Axle
- Motion Alarm
- · Glow Plugs (Diesel Engines)
- Load Sensing System
- SkyGuard SkyLine™

Accessories & Options

- Inward Self-Closing Swing Gate
- 36 x 72 in. (0.91 x 1.83 m) Platform
- Fall Arrest Platform 36 x 72 in. (0.91 x 1.83 m)
- 1/2 in. Air Line to Platform
- Soft Touch System
- · AC Generator
- SkySense[™]
- Flashing Amber Beacon

- 43.5 lb (19.73 kg) Propane Tank
- Cold Weather Kit1
- · Arctic Package²
- Hostile Environment Kit³
- Light Package⁴
- Special Hydraulic Oils (Consult Factory)
- Operator Tool Tray
- Accessory Packages
 - SkyPower® PackageSkyWelder® Package

Note: Some options may increase lead time, and some option combinations may not be available.

- 1. Includes engine block heater, battery heater, oil tank heater.
 2. Includes arctic hydraulic hoses (drive and steer only) and main boom cable, arctic hydraulic oil, extreme cold engine oil, anti-freeze (Cat only), fuel conditioner, engine block heater, battery blanket, glow plugs, hydraulic tank heater, and oversized footswitch.
- Includes console cover, boom wipers and cylinder bellows.
 Includes platform work lights, head and tail lights, amber beacon.

Additional accessories and options available via JLG Aftermarket.

^{*}Provides indicator lights at platform control console for system distress, low fuel, 5 degree tilt light, and foot switch status.

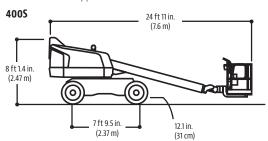
400 SERIES

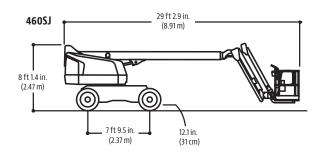
TELESCOPIC BOOM LIFTS

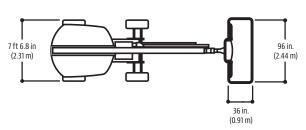


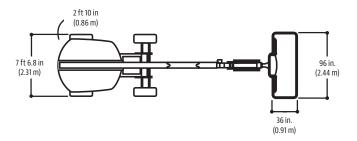
Dimensions

All dimensions are approximate.



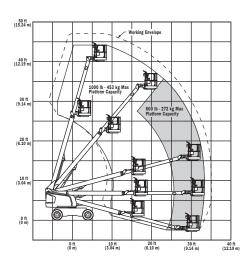




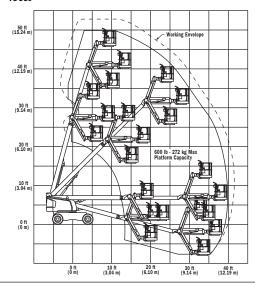


Reach Diagrams

400S



460SJ



The JLG "1 & 5" Warranty

We provide coverage for one (1) full year, and cover all specified major structural components for five (5) years. Due to continuous product improvements, we reserve the right to make specification and/or equipment changes without prior notification. This machine meets or exceeds applicable ANSI and CSA requirements based on machine configuration as originally manufactured for intended applications. Please reference the serial number plate on the machine for additional information.



35 Tuas Avenue 2, Singapore 639464 Tel: +65 65919368

Part No.: 3131026 R1219_A92.20-ROA March 2020

JLG Industries, Inc.

1 JLG Drive McConnellsburg, PA 17233-9533 Telephone 717-485-5161 Toll-free in US 877-JLG-LIFT Fax 717-485-6417

www.jlg.com

An Oshkosh Corporation Company