

YOUR MISSION.
OUR HONOR

RELIANCE CHANGE MANAGEMENT (RCM)

04/11/2023





AGENDA

RCM definition	3
Types of RCMs	4
Implications of an RCM	6
Creating an RCM	7
RCM Workflow	17
Post RCM Completion	19
Attaching an RCM to PPAP	20
Summary	23



WHAT IS AN RCM?

Definition

Reliance Change Management

- Used to communicate to Oshkosh when there is change request from the supplier
- Can be used to help root cause any field issues/questions
- Formal process to approve change request
 - Goes through Purchasing, Engineering and Quality
 - Risk mitigation for supplier
 - Eliminates the response, "we've always done it that way"
- Needs to be done before change is implemented
- If you don't have access to Reliance, reach out to your Buyer or AQE

TWO DIFFERENT TYPES OF RCM'S

Process Change

This applies to either tier 1 or tier 2 supplier changes. Reasons for selecting this are, but not limited to, the below examples:

- Change tier 2 supplier
- Change/modify/repair/add tooling
- Change physical location
- Applies to buy-level and sub-components

Product Change

This applies to either tier 1 or tier 2 supplier changes. Reasons for selecting this are, but not limited to, the below examples:

- Request/notify alternate material
- Request dimensional/tolerance change
- Part finish change
- Applies to buy-level and sub-components

TEMPORARY OR PERMANENT CHANGE

Temporary Change

There is a select number of parts or orders that are requesting the deviation. Not requesting the print to be updated.

- Tier 2 supplier change due to supply chain
- Raw material change due to supply chain
- Applies to buy-level and sub-components
- Performance tests
- Material specifications

Permanent Change

The change being requested is permanent and will require a drawing change.

- · Request alternate material due to obsolete
- Request dimensional/tolerance change
- Facility move
- Change tier 2 supplier
- Tooling modification/repair
- Print interpretation

IMPLICATIONS OF RCMS

Material/Performance Testing

Additional material/performance testing may be required based on disposition

- Radiography/NDT
- Continuity test
- Plating/painting cert
- Dimensional report

CFAT Requirements

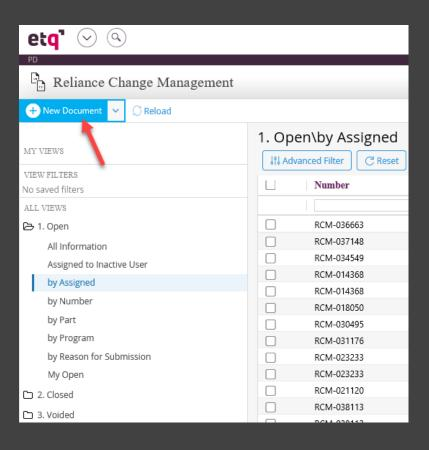
RCM may affect elements of CFAT for a specific part and require additional testing

- Full CFAT retest
- Partial CFAT retest
- Customer has ultimate decision

Updated PPAP Required

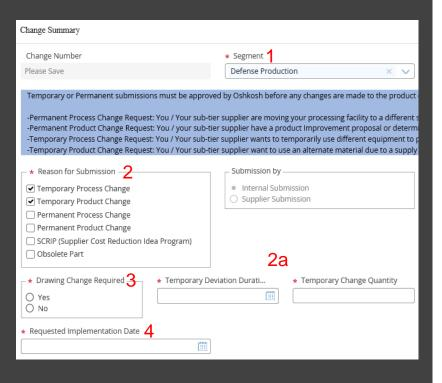
All approved RCMs will require an updated PPAP. The entire PPAP does not necessarily need to be updated. Only elements of the change need to be updated.

- PPAP reflects latest process and product
- Document temporary deviations



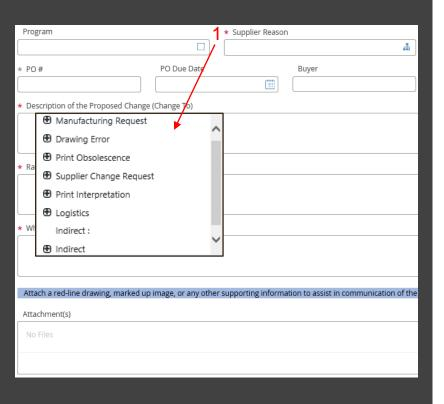
CREATING AN RCM

- Log into Reliance
 - Reach out to Buyer or AQE if you don't have access
- Select the RCM module
- Select "New Document" in the upper left corner



CREATING AN RCM (CONT.)

- Select Production or Aftermarket
- Indicate reason for submission
 - Permanent or temporary
 - Can include SCRIP (Supplier Cost Reduction Idea Program)
 - If temporary, indicate duration date and qty
- Is drawing change required?
 - For permanent changes
- When you plan on implementing the change
 - Used to determine when PPAP will be needed



CREATING AN RCM (CONT.)

- Select your reason for submission
 - Manufacturing Request
 - Drawing Error
 - Print Obsolescence
 - Supplier Change Request
 - Print Interpretation
 - Logistics
 - Indirect

REASONS FOR SUBMISSION

Manufacturing Request

- notification of permanent process change
- temporary deviation
- economical production methods have changed
- facility move



Drawing error

- finish requirement not included on print
- tolerance error
- drawing with conflicting requirements
- inadequate or incorrect detail

REASONS FOR SUBMISSION (CONT.)

Print Obsolescence

- specification is obsolete
- part is obsolete



Supplier Change Request

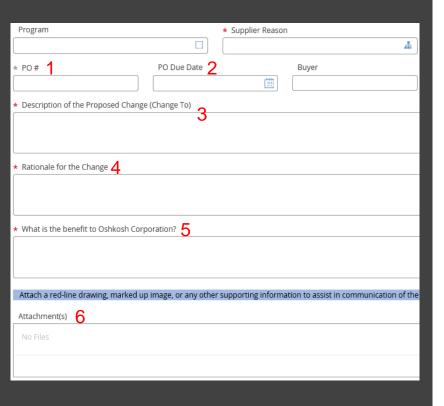
- Source control
- Suggested source of supply
- Supplier request for change in configuration
- Legislative requirement

REASONS FOR SUBMISSION (CONT.)

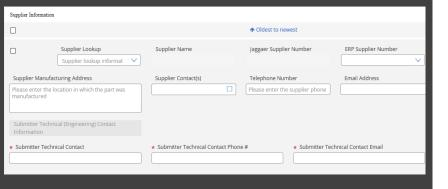
Print Interpretation

- Visual question
- Dimensional question
- Notes question
- Color request
- Outdated prints attached

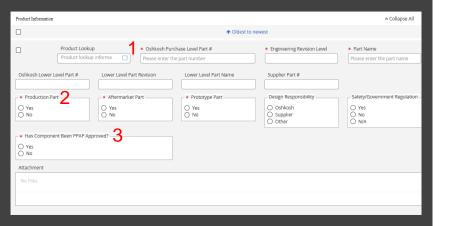




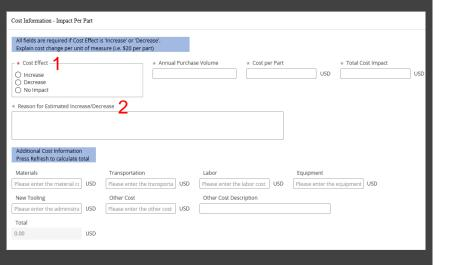
- Enter PO and due date
- Description of proposed change
 - Be specific with your request
- Rationale for change/deviation
 - The more information/data you enter, the better
- Benefit to Oshkosh?
- Attachments
 - Redline prints
 - Data collected
 - Pictures
 - Etc.



- Supplier information
 - Who to contact with questions



- Oshkosh part number, rev level and description
 - Lookup with fill PN and name
 - Can include multiple PNs
- Production, Aftermarket, Prototype part
 - · Can be multiple
- Has component at rev level been approved?
 - Part looking for deviation



- Cost implications for change
- Reason for increase or decrease

AFTER RCM CREATION

RCM Workflow

- Purchasing
- Quality
- Engineering
- Final Review

RCM Disposition

- Approved
- Partial Approval
- Rejected
- Request Acknowledged
- Temporary

RCM DISPOSITION

Rejected

- Scrap
- Rework



Approved

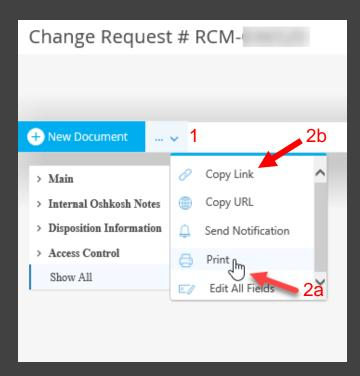
- Implement change per RCM
- Update process documents if necessary
- Gather documents to update PPAP

UPDATING PPAP WITH APPROVED RCM

A new PPAP will be required after every RCM is approved/partially approved/temporarily approved for every part number in RCM.

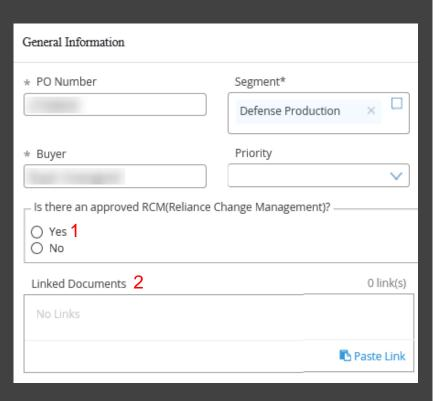
- All applicable elements of PPAP need to be submitted
 - Only elements effected by RCM need to be updated (PSW, material certs, plating certs, PFD, etc.)
- RCM needs to be submitted with PPAP
- Utilizes the implementation date of change for PPAP submission date
- Have 60 days to submit PPAP after change is effective
 - After 60 days, parts will be non-salable





ATTACHING AN RCM TO PPAP

- RCM must be completed, approved and closed
- Open completed RCM
- Click on ellipsis or carrot key
- Select "Print" option or "Copy Link"
- If "Print", you can then Open the PDF, or Save/Save As
- If "Copy Link", see next slide



ATTACHING AN RCM TO PPAP (CONT.)

- Open PPAP task
- Select "Yes" for approved RCM
- If "Copy Link" was selected, you can paste in the "Linked Documents" section
- If saved as a PDF, you can submit it with the PPAP document

Declaration:		
I have noted on this part submission v Yes, Explain _ SEE RCM -	varrant any deviation fro	om the associated des
Organization Authorized Signature	640	nga
Print Name	for helper	Phone No.
Title	green.	E-mail
		FOR CUS (Level 4 PPAP's
PPAP Warrant Disposition:	Approved	Rejected
Customer Signature		
Print Name		Cı
DISTRIBUTION STATEMENT		

ATTACHING AN RCM TO PPAP (CONT.)

 Use the declaration line on PSW to indicate approved RCM is submitted with PPAP

KEY TAKEAWAYS

- Official process for deviation requests
- All supplier changes must be approved by Oshkosh
- RCM must be approved before implementing change
- Information in RCM is important
- All changes need to be verified
- Updated PPAP with RCM required
 - All PNs in RCM





DEFENSE

YOUR MISSION. OUR HONOR

THANK YOU!





DEFENSE

YOUR MISSION. OUR HONOR

Questions?





DEFENSE

YOUR MISSION. OUR HONOR

Michael Detert Supplier Quality Principal Engineer mdetert@defense.oshkoshcorp.com 920-216-3338

